ANNEX V

Template periodic disclosure for the financial products referred to in Article 9, paragraphs 1 to 4a, of Regulation (EU) 2019/2088 and Article 5, first paragraph, of Regulation (EU) 2020/852

Product name: Robeco Capital Growth Funds - RobecoSAM Smart Materials Equities

Legal entity identifier: 213800HUVXY434VECO29

Sustainable investment objective

Did this financial product have a sustainable investment objective? Yes No It promoted Environmental/Social (E/S) It made **sustainable** characteristics and investments with an while it did not have as its objective a environmental objective: 33.3% sustainable investment, it had a proportion of in economic activities that % of sustainable investments qualify as environmentally with an environmental objective in economic sustainable under the EU activities that qualify as environmentally Taxonomy sustainable under the EU Taxonomy in economic activities that do with an environmental objective in not qualify as environmentally economic activities that do not qualify as sustainable under the EU environmentally sustainable under the EU Taxonomy Taxonomy with a social objective It made sustainable investments It promoted E/S characteristics, but did not make any sustainable investments with a social objective: 62.5%

The **EU Taxonomy** is a classification system laid down in Regulation (EU) 2020/852 establishing a list of environmentally sustainable economic activities. That Regulation does not lay down a list of socially sustainable economic activities. Sustainable investments with an environmental objective might be aligned with the Taxonomy or not.

Sustainable investment means

an investment in an

economic activity that contributes to an environmental or

social objective, provided that the investment does not significantly harm

any environmental or

social objective and that the investee

companies follow

good governance

practices.



To what extent was the sustainable investment objective of this financial product met?

The sustainable investments of the sub-fund aim to help mitigate the resource scarcity challenge within industries while supporting economic growth. The sustainable investment objective was attained by mainly investing in companies that advance the following United Nations Sustainable Development Goals (SDGs): 12 companies in portfolio had a positive score on Decent work and economic growth (SDG 8), 28 companies in portfolio had a positive score on Industry, innovation and infrastructure (SDG 9), 16 companies in portfolio had a positive score on Sustainable cities and communities (SDG 11), 12 companies in portfolio had a positive score on Responsible consumption and production (SDG 12) and 9 companies in portfolio had a positive score on Climate action (SDG 13).

Sustainability indicators measure how the sustainable objectives of this financial product are attained.

Principal adverse impacts are the most significant negative impacts of investment decisions on sustainability factors relating to environmental, social and employee matters, respect for human rights, anticorruption and antibribery matters.

Sustainability disclosures (unaudited)

As at the end of the reporting period, the sub-fund's sustainable investments with environmental objectives were not made in economic activities that qualify as environmentally sustainable under the EU Taxonomy.

The sub-fund carbon footprint (scope leve; 1. 2 and 3) as of 31 December 2022 was 9.3% better than the Custom Bloomberg Climate Transition Benchmark.

How did the sustainability indicators perform?

- 1. On behalf of the sub-funds votes, were cast on 613 agenda items at 52 shareholders' meetings.
- 2. The portfolio contained no investments that are on the Exclusion list as result of the application of the applicable exclusion policy.
- 3. 0.00% of the holdings in portfolio was in violation of the ILO standards, UNGPs, UNGC or OECD Guidelines for Multinational Enterprises.
- 4. The sub-fund's weighted carbon footprint (scope level 1 and 2) was 9.33% better than that of the Custom Bloomberg Climate Transition Benchmark.
- 5. 100.00 % of the investments in portfolio held a neutral or positive SDG score based on the internally developed SDG framework.

How did the sustainable investments not cause significant harm to any sustainable investment objective?

Alignment with the OECD Guidelines for Multinational Enterprises, the UN Guiding Principles on Business and Human Rights and Principal Adverse Impact (PAI) are considered in the calculation of SDG scores under Robeco's proprietary SDG Framework. Violations with the OECD Guidelines for Multinational Enterprises and the UN Guiding Principles on Business and Human Rights and Principal Adverse Impact lead to a negative SDG score. Only investments with a positive SDG score can be classified as sustainable investment, indicating that such investments did no significant harm to any environmental or social sustainable investment objective. Minus scores show harm. Scores of -2 of -3 may even cause significant harm.

— How were the indicators for adverse impacts on sustainability factors taken into account?

The fund considered principal adverse impacts of its investment decisions on sustainability factors as part of its investment due diligence process and procedures. For sustainable investments this meant ensuring that the investments do no significant harm to any environmental or social objective. Many PAI indicators are either directly or indirectly included in the SDG Framework to determine whether a company has significant impacts on the SDGs related to the PAI indicators.

The following PAIs were consired in the fund:

- PAI 1, table 1 was considered for scope 1, 2 and 3 Green House Gas emissions via engagement, proxy voting and exclusions. Robeco's Exclusion policy covers the exclusion of activities with highly negative climate impacts (e.g. thermal coal (≥ 20% of the revenues), oil sands (≥ 10% of the revenues) and artic drilling (≥ 5% of the revenues)).
- PAI 2, table 1 was considered for scope 1 and 2 carbon footprint via engagement, proxy voting and exclusions. Robeco's Exclusion policy covers the exclusion of

- activities with highly negative climate impacts (e.g. thermal coal (\geq 20% of the revenues), oil sands (\geq 10% of the revenues) and artic drilling (\geq 5% of the revenues)).
- PAI 3, table 1 was considered for scope 1 and 2 Green House Gas intensity of investee companies via engagement, proxy voting and exclusions. Robeco's Exclusion policy covers the exclusion of activities with highly negative climate impacts (e.g. thermal coal (≥ 20% of the revenues), oil sands (≥ 10% of the revenues) and artic drilling (≥ 5% of the revenues)).
- PAI 4, table 1 regarding the exposure to companies in the fossil fuel sector was considered via engagement, proxy voting and exclusions. Robeco's Exclusion policy covers the exclusion of activities with highly negative climate impacts (e.g. thermal coal (≥ 20% of the revenues), oil sands (≥ 10% of the revenues) and artic drilling (≥ 5% of the revenues)).
- PAI 5, table 1 regarding the share of energy consomption from non-renewable sources was considered via engagement, proxy voting and exclusions. Robeco is committed to contribute to the goals of the Paris Agreement and to achieving net zero carbon emissions by 2050. The portfolio decarbonization targets are derived from the P2 pathway from the IPCC 1.5-degree scenario of 2018. The P2 pathway is composed of the following emission milestones: 49% reduction of GHG emissions in 2030 and -89% reduction of GHG emissions in 2050, both relative to 2010 baseline.
- PAI 6, table 1 regarding Energy comsumption per High Impact Climate sector was considered via engagement, proxy voting and exclusions. Robeco's Exclusion policy covers the exclusion of activities with highly negative climate impacts (e.g. thermal coal (Coal power expansion plans ≥ 300 MW)).
- PAI 7, table 1 regarding activities negatively affecting biodiversity sensitive areas
 was considered via engagement. Robeco is developing methods to evaluate the
 materiality of biodiversity for our portfolios, and the impact of our portfolios on
 biodiversity. Based on such methods Robeco will set quantified targets in order to
 combat biodiversity loss, latest by 2024.
- For relevant sectors, biodiversity impact is considered in fundamental SI research analysis. Robeco is developing a framework to consider this across all investments.
- PAI 8, table 1 regarding Water emissions was considered via engagement. Within Robeco's Controversial Behavior program, companies are screened on a potential violation in relation to water. When Robeco deems a company to cause significant negative impact on local water supply or waste issues which is a breach of UN Global Compact principle 7, it will either apply enhanced engagement or directly exclude the company from the universe.
- PAI 9, table 1 regarding hazardous waste and radioactive waste ratio was considered via engagement. In addition, within Robeco's Controversial Behavior program, companies are screened on a potential violation in relation to waste. When Robeco deems a company to cause significant negative impact on local water supply or waste issues which is a breach of UN Global Compact principle 7, it will either apply enhanced engagement or directly exclude the company from the universe.
- PAI 10, table 1 regarding violations of UN Global Compact principles and Organisation for Economic Cooperation and Development (OECD) Guidelines for Multinational Enterprises was considered via engagement, proxy voting and exclusions. Robeco acts in accordance with the International Labor Organization (ILO) standards, United Nations Guiding Principles (UNGPs), United Nations Global

Compact (UNGC) Principles and the Organization for Economic Co-operation and Development (OECD) Guidelines for Multinational Enterprises, and is guided by these international standards to assess the behavior of companies. In order to mitigate severe breaches, an enhanced engagement process is applied where Robeco deems a severe breach of these principles and guidelines has occured. If this enhanced engagement, which may last up to a period of three years, does not lead to the desired change, Robeco will exclude a company from its investment universe.

- PAI 11, table 1 regarding lack of processes and compliance mechanisms to monitor compliance with UN Global Compact principles and OECD Guidelines for Multinational Enterprises was considered via engagement and proxy voting. Robeco supports the human rights principles described in the Universal Declaration of Human Rights (UDHR) and detailed in the Guiding Principles on Business and Human Rights (UNGP), the OECD Guidelines for Multinational Enterprises and the eight fundamental International Labour Organization (ILO) conventions. Our commitment to these principles means Robeco will expect companies to formally commit to respect human rights, have in place human rights due diligence processes, and, where appropriate, ensure that victims of human rights abuses have access to remedy.
- PAI 12, table 1 regarding unadjusted gender pay-gap was considered via engagement and proxy voting. In 2022, Robeco launched an engagement program on diversity and inclusion, which will include elements in relation to the gender pay gap. Overall, gender pay gap disclosures are only mandatory in few jurisdictions (e.g. UK, California). Companies are encouraged to improve such disclosures.
- PAI 13, table 1 regarding board gender diversity was considered via engagement and proxy vorting. In 2022, Robeco launched an engagement program on diversity and inclusion, which will include elements in relation to equal pay.
- PAI 14, table 1 regarding exposure to contraversial weapons was considered via exclusions. For all strategies Robeco deems anti-personnel mines, cluster munitions, chemical, biological weapons, white phosphorus, depleted uranium weapons and nuclear weapons that are tailor made and essential, to be controversial weapons. Exclusion is applied to companies that are manufacturers of certain products that do not comply with the following treaties or legal bans on controversial weapons:1. The Ottawa Treaty (1997) which prohibits the use, stockpiling, production and transfer of anti-personnel mines.2. The Convention on Cluster Munitions (2008) which prohibits the use, stockpiling, production and transfer of cluster munitions.3. The Chemical Weapons Convention (1997) which prohibits the use, stockpiling, production and transfer of chemical weapons. 4. Biological Weapons Convention (1975) which prohibits the use, stockpiling, production and transfer of biological weapons.5. The Treaty on the Non-Proliferation of Nuclear Weapons (1968) which limits the spread of nuclear weapons to the group of so-called Nuclear Weapons States (USA, Russia, UK, France and China). 6. The Dutch act on Financial Supervision 'Besluit marktmisbruik' art. 21 a. 7. The Belgian Loi Mahoux, the ban on uranium weapons. 8. Council Regulation (EU) 2018/1542 of 15 October 2018 concerning restrictive measures against the proliferation and use of chemical weapons.
- PAI 5, table 3 regarding the share of investments in investee companies without any grievance or complaintshandling mechanism was considered.
- PAI 6, table 3 regarding insufficient whistleblower protection was considered.
- PAI 7, table 3 regarding incidents of discrimination was considered.

- PAI 8, table 3 regarding exessive CEO pay ratio was considered via proxy voting and engagement under the engagement program "Responsible Executive Remuneration".

Were sustainable investments aligned with the OECD Guidelines for Multinational Enterprises and the UN Guiding Principles on Business and Human Rights? Details:

The sustainable investments were aligned with the OECD Guidelines for Multinational Enterprises and the UN Guiding Principles on Business and Human Rights via both Robeco's Exclusion Policy and Robeco's SDG Framework. Robeco's SDG Framework screens for breaches on these principles in the final step of the framework. In this step, Robeco checks whether the company concerned has been involved in any controversies. Involvement in any controversy will result in a negative SDG score for the company, meaning it is not a sustainable investment.

Robeco's Exclusion Policy includes an explanation of how Robeco acts in accordance with the International Labor Organization (ILO) standards, United Nations Guiding Principles (UNGPs), United Nations Global Compact (UNGC) Principles and the Organization for Economic Co-operation and Development (OECD) Guidelines for Multinational Enterprises and is guided by these international treaties to assess the behaviour of companies. Robeco continuously screens its investments for breaches of these principles. In the reported year, there have been no breaches.

How did this financial product consider principal adverse impacts on sustainability factors?

PAI were considered both pre-investment (through exclusions and through integration in the investment due diligence) and post-investments (through engagement). All values are based on the average positions over the reporting period.

Pre-investment, the following principal adverse impacts on sustainability factors were considered:

 Robeco's SDG Framework assesses companies' positive and negative contributions to the Sustainable Development Goals (SDG's). Robeco's SDG Framework directly and/or indirectly screens companies on many of the topics considered by the PAI indicators. The average SDG score of the portfolio was 1.891.

Post-investment, the following principal adverse impacts on sustainability factors were taken into account:

- Via the application of the voting policy, the following PAIs were considered:
 - All indicators related to GHG emissions (PAI 1-6, Table 1)
 - Indicators in related to social and employee matters (PAI 10-13, Table 1; PAI 5-8, Table 3)
- Via Robeco's entity engagement program, the following PAIs were considered:
 - At year end 3 companies in portfolio were subject to the Robeco Entity Engagement program. Via the Robeco Entity Engagement program, the following numbers of engagement cases per PAI were active on portfolio holdings, during the reporting period: PAI 12, table 1: Unadjusted gender pay gap 1 case.
 - All indicators related to Climate and other environment-related indicators (PAI 1-9, Table 1)

- Violations of the UN Global Compact Principles and Organisation for Economic Cooperation and Development (OECD) Guidelines for Multinational Enterprises (PAI 10, Table 1)
- In addition, based on a yearly review of Robeco's performance on all mandatory and selected voluntary indicators, holdings of The Sub-fund that cause adverse impact might be selected for engagement.



What were the top investments of this financial product?

Largest investments	Sector	% Assets	Country	
Onto Innovation Inc	Semiconductors &	4.71%	United States	
PTC Inc	Software	4.49%	United States	
Sociedad Quimica y Minera	Chemicals	3.63%	Chile	
IPG Photonics Corp	Electronic	3.66%	United States	
Teradyne Inc	Semiconductors &	3.58%	United States	
Albemarle Corp	Chemicals	3.59%	United States	
Thermo Fisher Scientific Inc	Life Sciences Tools	2.91%	United States	
Samsung SDI Co Ltd	Electronic	2.95%	South Korea	
LKQ Corp	Distributors	2.94%	United States	
Befesa SA	Commercial	2.71%	Germany	
Solvay SA	Chemicals	2.78%	Belgium	
Boliden AB	Metals & Mining	2.75%	Sweden	
Owens Corning	Building Products	2.80%	United States	
TopBuild Corp	Household	2.72%	United States	
Cie de Saint-Gobain	Building Products	2.60%	France	

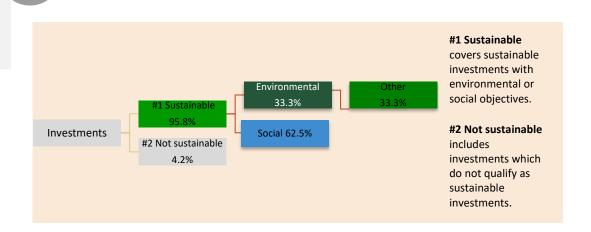
The list includes the investments constituting the greatest proportion of investments of

the financial product during the reference period which is: 1 January 2022 through 31 December 2022

What was the proportion of sustainability-related investments?

95.8%

What was the asset allocation?



In which economic sectors were the investments made?

Sector	Average exposure in % over the		
Sector	reporting period		
Chemicals	25.71		
Semiconductors & Semiconductor Equipment	11.66		
Electronic Equipment, Instruments & Components	11.61		
Software	9.23		
Building Products	7.98		
Electrical Equipment	7.04		
Metals & Mining	6.44		
Commercial Services & Supplies	4.66		
Machinery	4.12		
Life Sciences Tools & Services	3.62		
Distributors	2.94		
Household Durables	2.72		
Professional Services	0.39		
Cash and other instruments	1.87		

Average exposure in % over the

To comply with the EU Taxonomy, the criteria for fossil gas include limitations on emissions and switching to fully renewable power or low-carbon fuels by the end of 2035. For nuclear energy, the criteria include comprehensive safety and waste management rules.

Enabling activities directly enable

directly enable other activities to make a substantial contribution to an environmental objective.

Transitional activities are

activities for which low-carbon alternatives are not yet available and among others have greenhouse gas emission levels corresponding to the best performance.

Did the	financial	product	invest i	n fossil	gas and/	or nuclear	energy	related	activities

To what extent were sustainable investments with an environmental objective

	Yes	s:	
		In fossil gas	In nuclear energy
×	No		

aligned with the EU Taxonomy?

complying with the EU Taxonomy 1?


0%

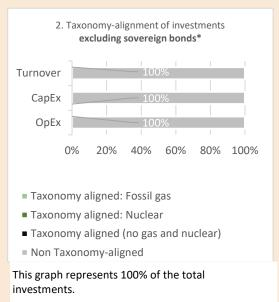
¹ Fossil gas and/or nuclear related activities will only comply with the EU Taxonomy where they contribute to limiting climate change ("climate change mitigation") and do not significantly harm any EU Taxonomy objective - see explanatory note in the left hand margin. The full criteria for fossil gas and nuclear energy economic activities that comply with the EU Taxonomy are laid down in Commission Delegated Regulation (EU) 2022/1214.

Taxonomy-aligned activities are expressed as a share of:

- turnover
 reflecting the
 share of revenue
 from green
 activities of
 investee
 companies.
- capital
 expenditure
 (CapEx) showing
 the green
 investments made
 by investee
 companies, e.g. for
 a transition to a
 green economy.
- operational expenditure (OpEx) reflecting green operational activities of investee companies.

The graphs below show in green the percentage of investments that were aligned with the EU Taxonomy. As there is no appropriate methodology to determine the taxonomy-alignment of sovereign bonds*, the first graph shows the Taxonomy alignment in relation to all the investments of the financial product including sovereign bonds, while the second graph shows the Taxonomy alignment only in relation to the investments of the financial product other than sovereign bonds.





*For the purpose of these graphs, 'sovereign bonds' consist of all sovereign exposures

What was the share of investments made in transitional and enabling activities?
0%.



What was the share of sustainable investments with an environmental objective that were not aligned with the EU Taxonomy?

33.3%. This concerns investments with a positive score on one of more of the following SDG's, without harming other SDG's: SDG 12 (responsible consumption and production), 13 (climate action), 14 (life below water) or 15 (life on land).

What was the share of socially sustainable investments?

62.5%. This concerns investments with a positive score on one of more of the following SDGs, without harming other SDGs: SDG 1 (No poverty), 2 (zero hunger), 3 (good health and well-being), 4 (qulity education), 5 (gender equality), 6 (clean water and sanitation), 7 (affordable and clean energy), 8 (decent work and economic growth), 9 (industry, innovation and infrastructure), 10 (reduced inequalities), 11 (sustainable cities and communities), 16 (peace justice and strong institutions) or 17 (partnerships for the goals).

are sustainable investments with an environmental objective that do not take into account the criteria for environmentally sustainable economic activities under the EU Taxonomy.



What investments were included under "not sustainable", what was their purpose and were there any minimum environmental or social safeguards?

The use of cash, cash equivalents and derivatives is included under "not sustainable". The sub-fund may make use of derivatives for hedging, liquidity and efficient portfolio management as well as investment purposes (in line with the investment policy). Any derivatives in the sub-fund were not used to attain environmental or social characteristics promoted by the financial product.

What actions have been taken to attain the sustainable investment objective during the reference period?

During the reporting period, the overall sustainability profile of the mandate was improved further by focusing on material information with regards to Environmental, Social and Governance factors. Furthermore, 3 of the sub-fund's holdings were under active engagement either within Robeco's thematic engagement programs or under more company-specific engagement topics related to Environmental, Social and/or Governance issues. In addition, the carbon foot print of the sub-fund increased over the reporting period and is better than that of the Custom Bloomberg Climate Transition Benchmark.

How did this financial product perform compared to the reference sustainable benchmark?

How did the reference benchmark differ from a broad market index?

The benchmark differs from a broad market index in that the latter does not take into account in its methodology any criteria on the carbon reduction objective and carbon footprint of companies.

How did this financial product perform with regard to the sustainability indicators to determine the alignment of the reference benchmark with the sustainable investment objective?

The sub-fund's weighted carbon footprint (scope level 1, 2 and 3) was 9.33% better than the Custom Climate Transition Benchmark.

How did this financial product perform compared with the reference benchmark?

	SDG score (% positive)	Greenhouse gas emissions (t CO2- eq/mUSD)
RobecoSAM Smart Materials Equities	95.8%	670.6
Custom Bloomber Climate Transition Benchmark	77.0%	739.6

How did this financial product perform compared with the broad market index?

	SDG score (% positive)	Greenhouse gas emissions (t CO2- eq/mUSD)
RobecoSAM Smart Materials Equities	95.8%	670.6
MSCI world index	65.1%	`437.8

Reference benchmarks are indexes to measure whether the financial product attains the sustainable objective.